
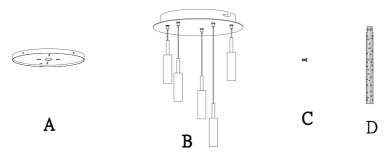


PRODUCT NAME: Scepter 5-Light Round

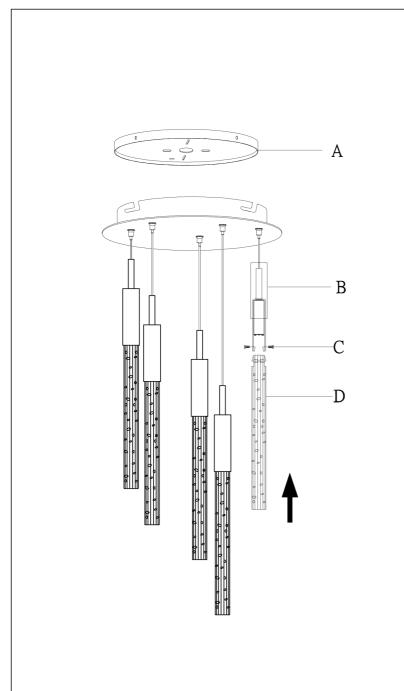
ITEM NUMBER: E32775

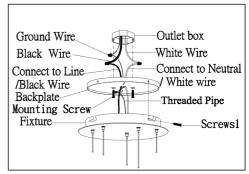
## Please consult your electrician for hanging fixture and wiring.



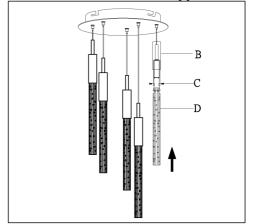


Locate all hardware & components before discarding packaging





- 1. Remove mounting bracket (A) from fixture (B) and install to electrical box
- 2. Wire fixture to wires in outlet box. Green wire is for ground.
- 3. Attach fixture to mounting bracket using screws on the sides of the canopy.



- 4. Carefully remove packaging from fixture.
- 5. Adjust wire length to desired mounting height, and tighten strain relief screws to secure.
- 6. Attach glass (D) using set screws (C).

## Cleaning & Care:

Clean with soft cloth and a mild detergent. Do not use abrasive cleaner.