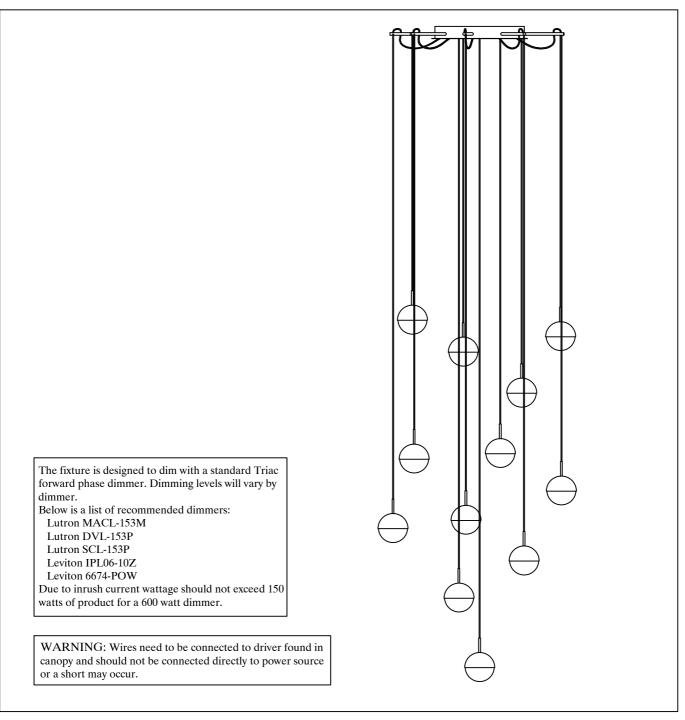


Contemporary Lighting™

PRODUCT NAME:Spot 12LT Pendant

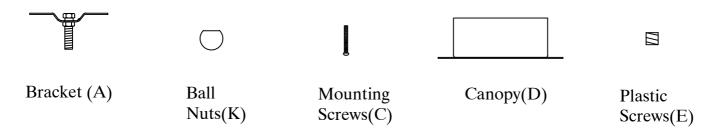
ITEM NUMBER: E20328

Please consult your electrician for hanging fixture and wiring.



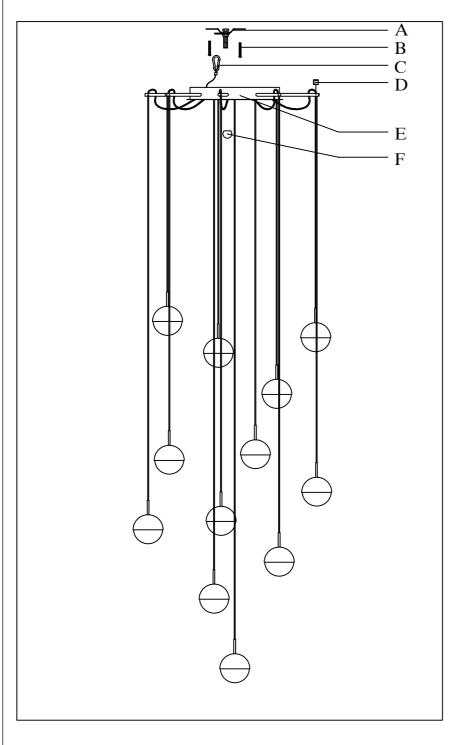
Bulbs (Included):12*LED*5W

IMPORTANT: Turn off the power at the main fuse or circuit breaker box before starting installation



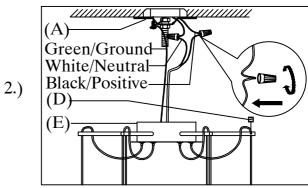
Locate all hardware & components before discarding packaging

1.)

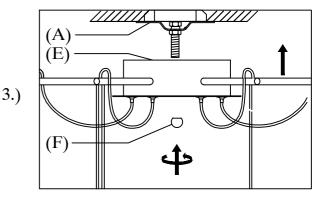


(A) (B) (C)

Step1:Remove mounting bracket from fixture and install to electrical box. The safety button mounted to the bracket.



Step2: Adjust wire length to desired mounting height, and tighten strain relief screws to secure. Wire fixture to wires in outlet box. Green wire is for Ground.



Step3: Install fixture to bracket and ball nuts at the ends of the canopy to secure.

Cleaning & Care: Clean with soft cloth and a mild detergent. Do not use abrasive cleaner.