
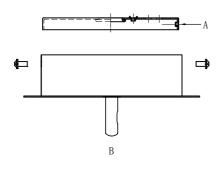



PRODUCT NAME: PARASOL ITEM NUMBER: E24497-20PC

Please consult your electrician for hanging fixture and wiring.




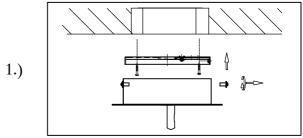
IMPORTANT: Turn off the power at the main fuse or circuit breaker box before starting installation



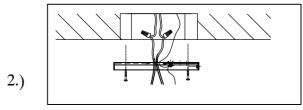


Locate all hardware & components before discarding packaging

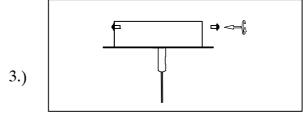




Step.1: Remove mounting bracket (A) from fixture and install to electrical box.



Step.2: Wire fixture to wires in outlet box. Copper wire is for Ground.



Step.3: Adjust wire length to desired mounting height, and tighten strain relief screws to secure. Install fixture to bracket and tighten screws at the ends of the canopy to secure.

## Cleaning & Care:

Clean with soft cloth and a mild detergent. Do not use abrasive cleaner.

Page 2 of (2)